In Thy Hands

Part 1

Grade 4

Workbook



in association with





Fontein Uitgewery
h/v Starkey & Spioenkop street
Waverley, Pretoria, 0186 Office nuumber (+27)12 332 2557 email address info@fonteinuitgewery.co.za

© Copyright reserved

First print 2022

Set in 14 pt Arial

ISBN 978-0-6399884-2-9

Introduction

In this workbook, multimedia is used to make the Bible more visually enriched and understandable in user friendly English for young and old. This series is suitable for families at home as well as churches and schools.

It is of the utmost importance that children should know and learn about the Word of God. The texts from Scripture that are discussed, guide and determine the contents of the different lessons which are presented. The King James Bible (https://www.kingjamesbibleonline.org/), see QR code, was used in the workbook and therefor the King James Bible should be used to complete the assignments in the workbooks.

The complete package falls into three parts

Part 1

- Creation up to Noah
- Abram
- The Gospels: The announcement of the birth of Christ up to Peter's confession.

Part 2

- Isaac up to Joseph
- Moses up to Joshua
- The Book of Judges up to Saul
- The Gospels: Jesus leaves Galilee and the events occurring up to His arrest.

Part 3

- David and Saul
- Kings and prophets
- The Gospels: Jesus is sentenced by Pilate and the events up to His ascension
- Acts and the conclusion of God's revelation

The Instituut vir Christelike Onderwys (ICO) aspire to publish Biblically based school books and study guides. This Biblical teaching program is published in collaboration with the Akademie Reformatoriese Opleiding en Studies (Aros). We realise the importance of Biblical knowledge with regards to the Scriptures and therefore commit ourselves to improve this knowledge in our children, students and parents.

We all contribute to the expansion of the Kingdom of God worldwide and through the Holy Spirit our children, students and parents are equipped with extended knowledge and the necessary values and skills to serve our Saviour. This is accomplished when allowing ourselves to be His witnesses and to let His light shine through us in this world.

January 2022

Contents

	Information page	6
Ge	enesis	
1.	The days of Creation	14
2.	The garden of Eden	15
3.	Every human being is special	16
4.	The snake in the garden of Eden	. 17
5.	The offerings of Cain and Abel	18
6.	The dove returns to Noah's Ark	19
7.	The tower of Babel	20
Ab	oram	
8.	God's promise to Abram	21
9.	Abram receives gifts from Pharaoh	. 22
10.	Abram and Lot part ways	23
11.	Melchizedek gives Abram bread and wine	24
12.	Hagar flees to the wilderness	. 25
13.	Abram gets a new name	. 26
14.	The destruction of Sodom and Gomorrah	. 27
15.	Isaac is born	28
16.	God provides a ram to offer	29
Th	e Gospels	
17.	John the Baptist	30
18.	Joseph and Mary on their way to Bethlehem	.31
19.	John wears a robe of camel hair and eats locusts and wild honey	.32

20.	Jesus' work as Saviour begins	.33
21.	Jesus in Samaria and Nazareth	.34
22.	The miracles of the Lord Jesus creates enemies	.35
23.	The Sermon on the Mount	. 36
24.	Jesus' appearance in Galilee	.37
25.	Jesus teaches through parables	.38
26.	Wonders of salvation	.39
27.	Progress and resistance in Galilee	.40
28.	That which comes from the heart makes the man pure or impure	.41

Information page

For parent or teacher	Learner assignments
Lesson 1. The days of Creation	Lesson 1. The days of Creation
Preparation:	Answer questions 1 to 5.
Manual lesson 1.	Read Genesis 1:1.
Read Genesis 1 to 2:3.	• Sing Psalm 116:1
In class:	Watch Genesis part
Tell the history to the learners.	one as presented by the Bibleproject.
Sing Psalm 116:1.	The Dibleproject.
Lesson 2. The garden of Eden	Lesson 2. The garden of Eden
Preparation:	Fill in the correct answers in the
Manual lesson 2.	cubes given.
• Read Genesis 1: 26 - 29 and 2:7 –	Read Genesis 2: 8.
25.	• Sing Psalm 134: 4.
In class:	
Tell the history to the learners.	
Sing Psalm 134: 4.	
Lesson 3. Every human being is spe- cial	Lesson 3. Every human being is spe- cial
Preparation:	Look for the hidden words and
Manual lesson 3.	encircle them.
 Read Genesis 1: 11 – 25. 	• Learn Genesis 2: 7.
In class:	Sing Psalm 24: 1.
 Tell the history to the learners. 	
Sing Psalm 24: 1	
Lesson 4. The snake in the garden of Eden	Lesson 4. The snake in the garden of Eden
Preparation:	Answer questions
Manual lesson 4.	Learn Genesis 3: 8.
 Read Genesis 2:17 and 3: 1 – 24. 	Sing Psalm 139: 1.
In class:	
Relate history to learners.	
Sing Psalm 139: 1.	

Lesson 5. The offerings of Cain and Abel

Preparation:

- Manual lesson 5.
- Read Genesis 4 and 5.

In class:

- · Relate history to learners.
- Sing Psalm 51: 1.

Lesson 5. The offerings of Cain and Abel

- Answer questions.
- Learn Genesis 4: 4.
- Sing Psalm 51: 1.

Lesson 6. The dove returns to Noah's Ark

Preparation:

- Manual lesson 6.
- · Read Genesis 6 and 7.

In class:

- Tell history to learners.
- Sing Psalm 58: 4.

Lesson 6. The dove returns to Noah's Ark

- Answer questions.
- · Learn Genesis 6: 18.
- Sing Psalm 58: 4.

Lesson 7. The tower of Babel

Preparation:

- Manual lesson 7.
- Read Genesis 9 to 11: 9.

In class:

- Tell history to the learners.
- Sing Psalm 87: 1.

Lesson 7. The tower of Babel

- Answer questions.
- Learn Genesis 11: 7.
- Sing Psalm 87: 1.

Lesson 8. God's promise to Abram

Preparation:

- Manual lesson 8.
- Read Genesis 11: 27 32 and 12: 1 – 6.

In class:

- Tell history to learners.
- Sing psalm 47: 1.

Lesson 8. God's promise to Abram

- Say whether the questions are TRUE or FALSE.
- Learn Genesis 15: 5.
- Sing Psalm 47: 1.
- Watch Genesis part 2 as presented by the Bibleproject



Lesson 9. Abram receives gifts from Pharaoh	Lesson 9. Abram receives gifts from Pharaoh				
Preparation:	Complete the crossword puzzle.				
Manual lesson 9.	Learn Genesis 12: 18.				
• Read Genesis 12: 1 – 20.	Sing Psalm 125: 2.				
In class:					
Tell history to the learners.					
Sing Psalm 125: 2.					
Lesson 10. Abram and Lot part ways	Lesson 10. Abram and Lot part ways				
Preparation:	Answer questions.				
Manual lesson 10.	Learn Genesis 13: 12.				
Read Genesis 12 and 13.	Sing Psalm 99: 1.				
In class:					
Tell history to learners.					
Sing Psalm 99: 1.					
Lesson 11. Melchizedek gives Abram bread and wine	Lesson 11. Melchizedek gives Abram bread and wine				
Preparation:	Answer questions.				
Manual lesson 11.	Learn Genesis 14: 19.				
Read Genesis 14: 17- 24.	Sing Psalm 98: 3.				
In class:					
Tell history to learners.					
Sing Psalm 98: 3.					
Lesson 12. Hagar flees to the wilderness	Lesson 12. Hagar flees to the wilderness				
Preparation:	Answer the questions.				
Manual lesson 12.	Learn Genesis 16: 9.				
Read Genesis 15 and 16.	Sing Psalm 97: 1.				
In class:					
Tell history to learners.					
Sing Psalm 97: 1.					

Lesson 13. Abram gets a new name Preparation: • Manual lesson 13. • Read Genesis 17. In class: • Tell history to the learners. • Sing Psalm 105: 5.	 Lesson 13. Abram gets a new name Answer questions. Learn Genesis 17: 5. Sing Psalm 105: 5.
Lesson 14. The destruction of Sodom and Gomorrah Preparation: Manual lesson 14. Read Genesis 18 and 19. In class: Relate history to the learners. Sing Psalm 84: 6.	 Lesson 14. The destruction of Sodom and Gomorrah Answer the questions by filling in the given cubes. Learn Genesis 19: 17. Sing Psalm 84:6.
Lesson 15. Isaac is born Preparation: • Manual lesson 15. • Read Genesis 20 and 21. In class: • Relate history to the learners. • Sing Psalm 97: 7.	 Lesson 15. Isaac is born Answer the questions. Learn Genesis 21: 5. Sing Psalm 97:7.
Lesson 16. God provides a ram to offer Preparation: Manual lesson 16. Read Genesis 22. In class: Tell history to the learners. Sing Psalm 103: 9.	Lesson 16. God provides a ram to offer • Answer the questions. • Learn Genesis 22: 12. • Sing Psalm 103: 9.

Lesson 17. John the Baptist and the announcement of the birth of Jesus

Preparation:

- Manual lesson 17.
- Read Luke 1.

In class:

- Tell history to the learners.
- Sing Psalm 100: 2 and 4.

Lesson 17. John the Baptist and the announcement of the birth of Jesus

- Encircle the correct answers in the grid given.
- Learn Luke 1: 13.
- Sing Psalm 100: 2 and 4.
- Watch Luke part one as presented by the Bibleproject.



Lesson 18. Joseph and Mary on their way to Bethlehem

Preparation:

- Manual lesson 18.
- Read Luke 2 and Matthew 1: 18 to 2:23.

In class:

- Relate the history to the learners.
- Sing Psalm 136: 1, 12 and 20.

Lesson 18. Joseph and Mary on their way to Bethlehem

- Answer the questions.
- Learn Luke 2: 13 and 14.
- Sing Psalm 136: 1, 12 and 20.

Lesson 19. John wears a robe of camel hair and eats locusts and wild honey

Preparation:

- Manual lesson 19.
- Read Matthew 3 and 4.

In class:

- Relate history to the learners.
- Sing Psalm 150: 3.

Lesson 19. John wears a robe of camel hair and eats locusts and wild honey

- Answer questions.
- Learn Matthew 3: 2.
- Sing Psalm 150: 3.

Lesson 20. Jesus' work as Saviour begins

Preparation:

- Manual lesson 20.
- Read John 1: 35 to 3: 36.

In class:

- Tell history to learners.
- · Sing Psalm 1:4

Lesson 20. Jesus' work as Saviour begins

- Match the information in Column B with that in Column A.
- Learn John 1:1.
- Sing Psalm 1:4.

Lesson 21. Jesus in Samaria and Nazareth

Preparation:

- Manual lesson 21.
- Read John 4: 1- 54;

Luke 4: 16 – 30 and Mark 1:16 – 39.

In class:

- · Tell history to the learners.
- Sing Psalm 36: 2.

Lesson 21. Jesus in Samaria and Nazareth

- Choose and fill in the correct answers.
- Learn Mark 1: 17.
- Sing Psalm 36:2.

Lesson 22. The miracles of the Lord Jesus creates enemies

Preparation:

- Manual lesson 22.
- Read Luke 5: 17 39 and
 John 5: 1 47.

In class:

- Tell history to the learners.
- Sing Psalm 25: 2.

Lesson 22. The miracles of the Lord Jesus creates enemies

- Find and encircle the correct words in the given cubes.
- Learn Luke 5: 20.
- Sing Psalm 25: 2.

Lesson 23. The Sermon on the Mount

Preparation:

- Manual lesson 23.
- Read Matthew 6 and Mark 3: 13 –
 19

In class:

- Tell history to the learners.
- Sing Psalm 124: 4.

Lesson 23. The Sermon on the Mount

- · Complete the sentences.
- Learn Matthew 6: 8.
- Sing Psalm 124: 4.

Lesson 24. Jesus' appearance in Galilee

Preparation:

- Manual lesson 24.
- Read Luke 7; Matthew 12 and Mark 3: 20 – 45.

In class:

- Tell the learners the history.
- Sing Psalm 136: 1.

Lesson 24. Jesus' appearance in Galilee

- Fill in the correct answers in the given cubes.
- Learn Luke 7: 23.
- Sing Psalm 136: 1.

Lesson 25. Jesus teaches through parables

Preparation:

- Manual lesson 25.
- Read Matthew 13: 1 50 and Mark 4: 1 – 29.

In class:

- · Tell learners the history.
- Sing Psalm 116: 10.

Lesson 25. Jesus teaches through parables

- Read the statements and say whether they are TRUE or FALSE.
- Learn Matthew 13: 37.
- Sing Psalm 116: 10.

Lesson 26. Wonders of salvation

Preparation:

- Manual lesson 26.
- Read Matthew 8: 18 9: 34

In class:

- Tell learners the history.
- Sing Psalm 42: 1.

Lesson 26. Wonders of salvation

- Fill in the correct answers in the spaces given.
- Learn Luke 8: 48.
- Sing Psalm 42: 1.

Lesson 27. Progress and resistance in Galilee

Preparation:

- Manual lesson 27.
- Read Matthew 9: 37 38; Matthew 10 and John 6: 1 – 71.

In class:

- Tell history to the learners.
- Sing Psalm 32: 1.

Lesson 27. Progress and resistance in Galilee

- Complete the Bible verses.
- Learn John 6: 33.
- · Sing Psalm 32: 1

Lesson 28. That which comes from the heart makes the man pure or impure

Preparation:

- Manual lesson 28.
- Read Matthew 15: 1 28 and Mark 7: 1 – 30.

In class:

- Tell learners the history.
- Sing Psalm 122: 1.

Lesson 28. That which comes from the heart makes the man pure or impure

- Fill in the missing words.
- Learn Matthew 15: 1 and 2.
- Sing Psalm 122: 1.

1. The days of Creation

Answer the following questions:

1. How did God create? (Genesis 1: 1 -3)



- 2. What did God create on the respective days? (Genesis 1: 1-31)
 - First day:
 - Second day:

 - Third day:
 - Fourth day:


 - Fifth day:_____
- 3. What did God do on the seventh day? (Genesis 2: 1 3)
- 4. Which task was given to man by God after He had blessed them?
- 5. What kind of food did man get to eat in the beginning?(Genesis 1: 29)

Learn: Genesis 1: 1 - In the beginning God created the heaven and the earth.

Sing: Psalm 116: 1 Additional: Psalm 19: 1

2. The garden of Eden

Fill in the correct answers in the cubes given below.





- 1. And God said, "Let us make man in our "_____" (Genesis 1: 26)
- 2. What did God give to the animals as food? _____ (Genesis 1: 29-30)
- 3. 'And God planted a garden eastward in _____, in the east, and there He put the man whom He had formed.' (Genesis 2: 8)
- 4. What did God take from Adam to make him a wife? A _____. (Genesis 2: 21)
- 5. Adam had to give the _____ names. (Genesis 2: 20)

Learn: Genesis 2: 8 - And the Lord God planted a garden in Eden, in the east,

and there He put the man whom He had formed.

Sing: Psalm 134: 4

3. Every human being is special

Find and encircle the following hidden words:

LIGHT

GREENNESS

STARS

SEASONS

FERTILE

MARINE ANIMALS

AT NIGHTS

NATURE

FIRMAMENT

LIVING CREATURES

G	V	S	Е	Α	S	0	N	S	N	M	0	Р	Q	K	Н	G
R	Е	I	В	Т	Q	S	D	Т	L	K	0	L	S	Н	L	K
E	G	L	K	N	Q	U	М	Α	Α	М	G	I	K	В	K	S
E	Α	K	K	ı	W	J	N	R	S	N	D	٧	Т	٧	L	G
N	W	Н	L	G	Ε	I	В	S	D	В	F	I	Υ	N	G	R
N	ı	Н	G	Н	R	0	٧	С	F	٧	F	N	D	M	Н	I
E	Т	N	В	Т	Т	D	С	V	G	L	I	G	Н	Т	Н	Υ
S	E	M	Н	S	Υ	F	X	0	Н	С	С	С	D	F	J	Т
S	С	0	G	K	J	J	Т	Р	L	R	В	R	F	D	В	Н
Q	J	I	Т	Т	G	G	Е	В	N	G	J	Е	G	Н	٧	K
R	В	M	Α	R	ı	N	Е	A	N	ı	M	Α	L	S	D	D
Т	K	R	M	J	J	N	M	В	Α	М	Α	Т	U	F	R	В
K	F	I	R	M	Α	M	Е	N	Т	N	Т	U	Н	Н	E	Α
W	J	R	Q	Υ	U	0	F	K	U	J	Т	R	Н	J	J	٧
F	Е	R	Т	I	L	Е	K	S	R	M	E	E	E	M	K	В
Q	J	Р	R	S	S	Н	I	K	Е	N	R	S	Υ	0	M	M

Learn:

Genesis 2: 7 - And the Lord God formed the man of dust from the ground and breathed into his nostrils the breath of life and the man became a living creature.

Sing:

Psalm 24: 1

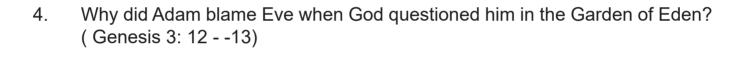
4. The snake in the garden of Eden

Answer the following questions:

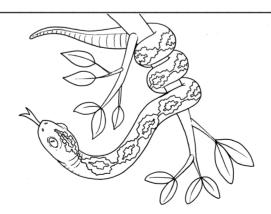
1.	From which tree was man not allowed to eat? (Genesis 2: 17)

2.	What did God say	would happen to Adam and Eve should they eat of the frui
	from that tree? (Genesis 2: 17)

3.	What did the snake say would happen to them should they eat from that tree?
	(Genesis 3: 4 – 5)



5. Why did God send Adam and Eve forth from the Garden of Eden? (Genesis 3:23-24)



Genesis 3: 8 - And they heard the sound of the Lord God walking in the Learn: garden in the cool of the day, and the man and his wife hid themselves from the presence of the Lord God among the trees of the garden.

Psalm 139: 1 Sing:

5. The offerings of Cain and Abel

Answer the following questions:

1.	What kind	of work	did Cain	do for a	living?	(Genesis 4: 2))
----	-----------	---------	----------	----------	---------	----------------	---

2. What did Abel do for a living? (Genesis 4: 2	2.	What did Ab	el do for	a living?	(Genesis	4: 2
---	----	-------------	-----------	-----------	----------	------

3.	Why was	Cain so	upset?	(Genesis	4: 5)
----	---------	---------	--------	----------	-------

- 4. What did Cain then do to his brother Abel? (Genesis 4: 8)
- 5. How did God punish Cain? (Genesis 4: 11 12)



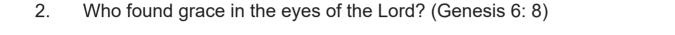
Learn: Genesis 4: 4 - ...and Abel also brought of the firstborn of his flock and of their fat portions. And the Lord had regard for Abel and his offering...

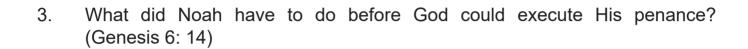
Sing: Psalm 51: 1

6. The dove returns to Noah's Ark

Answer the following questions:

1.	Why did God decide to demolish man and earth? (Genesis 6: $5-7$)





4.	Who and what had to enter the ark? (Genesis 6: 18 – 20)

5. For how long had the earth been under water? (Genesis 7: 24)



Learn: Genesis 6: 18 - But I will establish my covenant with you and you shall

come into the ark, you, your sons, your wife, and your sons' wives with


you.

Sing: Psalm 58: 4

7. The tower of Babel

Answer the following questions:

- 1. Which promise was given to Noah and his descendents as a sign of His covenant with the faithful? (Genesis 9: 11 13)
- 2. Give the names of Noah's three sons. (Genesis 9: 18)
- 3. What sin did Noah commit? (Genesis 9: 21 23)
- 4. Why did the people want to build a tower? (Genesis 11: 4)
- 5. How did God confuse their plans? (Genesis 11: 7)




Learn: Genesis 11: 7 - ...let us go down and there confuse their language, so that they may not understand one another's speech.

Sing: Psalm 87: 1

8. God's promise to Abram

Say whether the following statements are TRUE or FALSE:

- 1. Abram's father's name was Terah. (Genesis 11: 31))
- 2. Abram had to stay in his country of descent with his family. (Genesis 12:1)
- 3. God told Abram that He would make him a great nation. (Genesis 12: 2)
- 4. Lot, Haran's son, went forth with Abram. (Genesis 11: 31)
- 5. Sarai, Abram's wife, was exceptionally beautiful. Abram feared that the Egyptians would kill him to take Sarai as wife for the Pharaoh. Sarai had to lie by saying that she was Abram's sister so that Abram would not be killed by the Egyptians(Genenis 12: 11- 13)



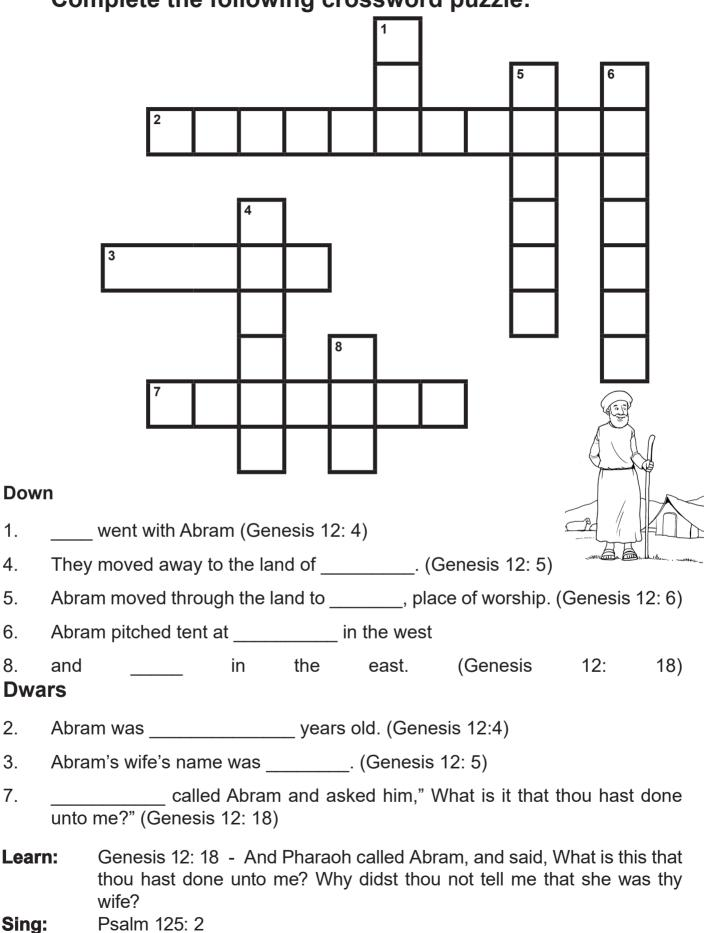
Learn: Genesis 15: 5 - And He brought him outside, and said, "Look toward heaven and number the stars, if you are able to number them. Then He

said to him, "So shall your offspring be.

Sing: Psalm 47: 1

9. Abram receives gifts from Pharaoh

Complete the following crossword puzzle:



10. Abram and Lot part ways

Answer the following questions:

- 1. Who was Lot? (Genesis 12: 5)
- 2. What did Abram and Lot's shepherds argue about? (Genesis 13: 5-7)



3. Why did Abram and Lot go to stay apart from each other? (Genesis 13: 8)

- 4. Where did Lot go to stay and was it, according to the Bible, a good choice? (Genesis 13: 10 13)
- 5. Where did Abram remain staying? (Genesis 13: 12)
- 6. What promise did God make to Abram? (Genesis 13: 16)

Learn: Genesis 13: 12 - Abram settled in the land of Canaan, while Lot settled

among the cities of the valley and moved his tent as far as Sodom.

Sing: Psalm 99: 1

11. Melchizedek gives Abram bread and wine

Answer the following questions:

vvnat dit ivleici	nizedek bring to Abram? (Gen. 14: 18)
	and
What does the	e name Melchizedek mean? (Hebrews 7: 2)
Which city was Genesis 14: 8	s Melchizedek king of and what did the name of the city r
With which wo	urds did Molchizodok bloss Abram? (Conosis 14: 10 - 20
With which wo	ords did Melchizedek bless Abram? (Genesis 14: 19 – 20
With which wo	ords did Melchizedek bless Abram? (Genesis 14: 19 – 20
With which wo	ords did Melchizedek bless Abram? (Genesis 14: 19 – 20
With which wo	ords did Melchizedek bless Abram? (Genesis 14: 19 – 20
With which wo	ords did Melchizedek bless Abram? (Genesis 14: 19 – 20

Learn: Genesis 14: 19 - And he blessed him and said, "Blessed be Abram of

the most high God, possessor of heaven and earth.

Sing: Psalm 98: 3

12. Hagar flees to the wilderness

Answer the following questions:

	enesis 15: 9 – 18)
Why did Hagar (Sarai's Egyptian slav	(Canasis 16 : 6)
Triny did Flagar (Garars Egyptian Sia	—— (Genesis 10.0)
What promise did God's angel giv Hagar in the desert after she had (Genesis 16: 7 – 12)	

Learn: Genesis 16: 9 - The angel of the Lord said to her, "Return to your mis-

tress and submit to her.

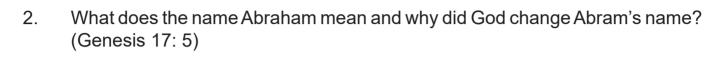
Sing: Psalm 97: 1

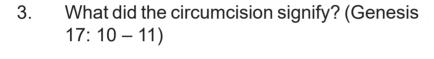
13. Abram gets a new name


Answer the following questions:

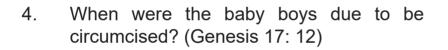
٠.	With Whom ald God Cotabilon a Covenant: (Concolo 11: 1	<i>-</i>)

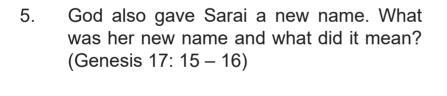
With whom did God establish a covenant? (Genesis 17:1-2)













Learn: Genesis 17: 5 - No longer shall your name be called Abram, but your

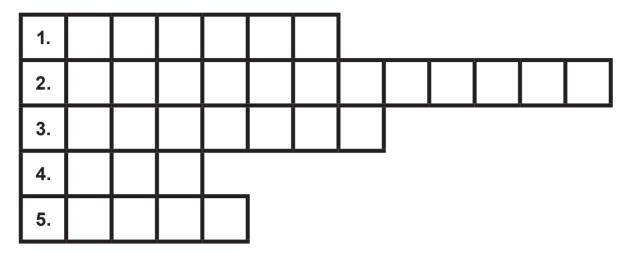
name shall be Abraham, for I have made you the father of a multitude of

nations.


Sing: Psalm 105: 5

14. Abraham and the destruction of Sodom and Gomorrah

Answer the questions by filling in the numbered cubes:



- 1. Where did God appear to Abraham? (Genesis 18: 1)
- 2. What did Abraham ask Sarah to bake? (Genesis 18: 6)
- 3. What did Sarah do when she heard that she was going to have a son? (Genesis 18: 12)
- 4. For how many righteous people would God spare the city? (Genesis 18: 32)
- 5. Which small town did Lot flee to during the destruction of Sodom and Gomorrah? (Genesis 19: 22)



Learn: Genesis 19: 17 - And as they brought them out, one said,"Escape for

your life. Do not look back or stop anywhere in the valley. Escape to the

hills lest you be swept away.

Sing: Psalm 84: 6

15. Isaac is born

Answer the following questions:

- 1. Who was Abimelech? (Genesis 20: 2)
- 2. How did God prevent Abimelech from executing his plan? (Genesis 20: 2)
- 3. What did Abraham and Sarah name their little boy? (Genesis 21: 2-3)
- 4. How old was Abraham when their son was born? (Genesis 21: 5)
- 5. Why did Sarah want to chase Hagar and Ishmael away after Isaac is born? (Genesis 21: 10)



Learn: Genesis 21: 5 - Abraham was a hundred years old when Isaac his son was born to him.

Sing: Psalm 97: 7

16. God provides a ram to offer

Answer the following questions:

Where did	Abraham have to sacrifice Isaac? (Genesis 22: 2)
What did	saac ask Abraham? (Genesis 22: 7)
What was	Abraham's answer to Isaac's question? (Genesis 22: 8)
• •	pened when Abraham was about to use his knife to slaughter



Learn: Genesis 22: 12 - He said, "Do not lay your hand on the boy or do any-

thing to him, for now I know that you fear God, seeing you have not with-

held your son, your only son from me.

Sing: Psalm 103: 9

17. John the Baptist and the announcement of the birth of Christ

Find and encircle the correct answers:

D	В	V	N	M	K	В	С	Т	Α	F	М	F
M	Α	R	K	R	U	Υ	Т	Т	Υ	D	Α	R
Α	D	С	F	Т	K	0	Р	G	0	L	F	U
Т	Q	ı	D	Z	Α	С	Н	Α	R	ı	Α	н
Т	Q	V	Е	G	D	Α	D	D	Р	L	V	W
Н	Υ	В	D	G	J	0	Н	N	D	U	0	D
Е	L	V	Е	S	Е	Q	Т	S	Т	K	U	н
W	М	G	S	W	S	ı	R	F	G	Е	R	D
E	G	J	K	E	U	J	Z	X	F	н	Е	G
Х	Z	Р	J	0	S	Ε	Р	Н	X	J	D	Н

- 1. Find the names of the four Gospels that appear in the Bible. (ESV).
- 2. Find the name of the priest who was struck dumb after an angel had appeared to him. (Luke 1: 18 22)
- 3. Find the word which the angel used to greet Mary with: "Greetings, you who are highly f____." (Luke 1: 28)
- 4. Find the name which Mary had to call her little Baby Boy. (Luke 1: 31)
- 5. Find the name of the man to whom Mary was engaged. (Luke 1: 27)

Luke 1: 13 - ...the angel said to him," Do not be afraid, Zechariah, for your prayer has been heard, and your wife Elizabeth will bear you a son, and you shall call his name John.

Sing: Psalm 100: 2, 3 and 4

18. Joseph and Mary on their way to Bethlehem

Answer the following questions:

Who was Jesus' earthly father? (Luke 2: 4)	
Why did Joseph and Mary have to go Bethleh	nem? (Luke 2: 4 – 5)
To whom did the angel first break the news of 12)	the birth of Christ? (Luke 2:
What kind of gifts did the wise men from the Ea 2: 11)	ast bring Baby Jesus? (Matth
After which Jewish leader's death could Jose return to Israel? (Matthew 2: 20)	eph, Mary and Baby Jesus o
Why was Joseph still frightened to return? (Matthew 2: 22)	
	-111.

Luke 2: 13, 14 - And suddenly there was with the angel a multitude of the heavenly host praising God and saying: "Glory to God in the highest, and on earth peace among those with whom He is pleased!

Sing: Psalm 136: 1, 12 and 20

19. John wears a robe of camel hair and eats locusts and wild honey

Answer the following questions:

Most resease a did labor the Demtist bring to	
What message did John the Baptist bring to blews? (Matthew 3: 2)	the
Why didn't John want to baptise Jesus? (Matthew	—- w 3: 14 and 15)
What happened after Jesus had been baptised?	(Matthew 3: 16)
low did Jesus react to the devil's temptation who	en promised all kingdoms o
he world should He fall down and worship him?	(Matthew 4: 8 – 10)
Who served and cared for Jesus after the devil ha	ad left Him? (Matthew 4: 11

Learn: Matthew 3: 2 - Repent, for the kingdom of heaven is at hand!

Sing: Psalm 150: 3

20. Jesus' work as Saviour begins

Match Column A with Column B

Andrew Marriage in Cana. (John 2: 1 – 11)

Philip Cleansing of the temple.

(John 2: 13 - 25)

rebirth. (John 3: 1-21)

Whip He came from Bethsaida.

(John 1: 44 - 45)

Nicodemus He was the brother of Simon Peter.

(John 1: 40 - 41)



Learn: John 1: 1 - In the beginning was the Word, and the Word was with God,

and the Word was God.

Sing: Psalm 1: 4

21. Jesus in Samaria and Nazareth

Fill in the correct answers:

	Galilee	Elisha	food	miracles	Andrew	
1.	Jesus said 4: 32)	to them: I h	nave	to eat of which	you do not know. (John
2.		s said to hin eve. (John 4	•	t see signs and	, yo	u will
3.		,	ers in Israel in ansed. (Luke 4	the time of 4:27)	, the prophe	t and
4.		•		e, He saw Simon or they were fisher		_ his
5.	Jesus prea demons. (N		ghout	in their sy	nagogues, castin	g out



Learn: Mark 1: 17 - And Jesus said to them, "Follow Me, and I will make you

become fishers of men.

Sing: Psalm 36: 2

22. The miracles of the Lord Jesus creates enemies

Find and encircle the words in the given grid below:

GALILEE

MARY

CAPERNAUM

PHARISEES

JEWS

JERUSALEM

SABBATH

G	W	N	М	С	Q	I	I	0	R
Α	Q	W	D	Α	0	N	L	Р	D
L	Р	F	Н	Р	R	М	Z	Н	F
Τ	L	G	V	Е	Т	Q	Х	Α	V
L	L	М	Α	R	Υ	W	С	R	В
Е	V	K	D	N	Ε	Е	٧	I	В
E	В	J	G	Α	R	S	В	S	Z
Q	J	Е	R	U	S	Α	L	Е	M
٧	R	W	K	М	Т	В	Р	Е	С
Р	N	S	K	Q	Υ	В	S	S	V
	N	M	М	W	U	Α	D	Н	D
U	С	S	В	Е	I	Т	F	J	Α
R	S	Е	С	R	0	Н	G	K	Q



Learn: Luke 5: 20 - He said, "Man, your sins are forgiven you.

Sing: Psalm 25: 2

23. Sermon on the Mount


Complete the following: (Note: Some numbers correspond with two letters e.g. 4 and 7):

- 2. For your Father knows the things you have ____ of before you ask ____ (Matthew 6: 8)
- 3. pray: Our Father in heaven, _____ be Your ____ be Your ____ (Matthew 6:9)
- The Lord appointed twelve apostles who were with Him and He sent them
 ____ to preach. (Mark 3: 13 14)

Now fill in the correct letters to find the answer:

It is called $\frac{}{}$ $\frac{}{}$ $\frac{}{}$ $\frac{}{}$ on the $\frac{}{}$ $\frac{}{}$ because Jesus delivered

this from the mountain. The mountain thus served as pulpit.



Learn: Matthew 6: 8 - ...for your Father knows what you need before you ask Him.

Sing: Psalm 124: 4

24. Jesus' appearance in Galilee

Use the given cubes to fill in the correct answers:

1.					
2.					_
3.					
4.					•
5.					

- 1. The widow with the sick son, stayed in _____. (Luke 7: 11 and 12)
- 2. The people were baptised with the baptism of ______. (Luke 7: 29)
- 3. The Lord had been in the house of a _____when the woman with a flask of fragrant oil arrived there. (Luke 7: 37)
- 4. The _____ of Jesus and His brothers were waiting outside, eagerly wanting to speak to Him. (Matthew 12: 46)
- 5. They who_____ against the Holy Spirit never have forgiveness until eternity. (Mark 3: 29)



Learn: Luke 7: 23 - And blessed is the one who is not offended by Me.

Sing: Psalm 136: 1

25. Jesus teaches through parables

Read the following statements and say whether they are TRUE or FALSE:

1.	A parable was a true stor	ry that Jesus narrated.
	r parable was a trac stor	, that occas harratea.

- 2. The parable of the sower teaches us that the sower always only sowed in fertile soil. (Mark 4: 1-8)
- 3. In the parable about the weed and corn Jesus said that the weed had to grow together with the corn until harvest time. ____(Matthew 13: 24 30)
- 4. The Kingdom of heavens is like a mustard-seed. ______(Matthew 13: 31 35)
- 5. The Kingdom of heaven is like a net thrown into the sea; when pulled out it is filled with different kinds of fish._____ (Matthew 13: 47 48)



Learn: Matthew 13: 37 - The one who sows the good seed is the Son of Man.


Sing: Psalm 116: 10

26. Wonders of salvation

Fill in the correct answers in the open spaces given below:

1.		have holes and		of the air
	have nests, but the Sor	of Man has nowh	ere to lay His head.	(Matthew 8: 20)

2. The ____ men came to Him. And said to them, "Do you believe that I am able to do this?"They said to Him, .____ (Matthew 9: 28)



Learn: Luke 8: 48 - And He said to her, "Daughter, your faith has made you

well; go in peace.

Sing: Psalm 42: 1

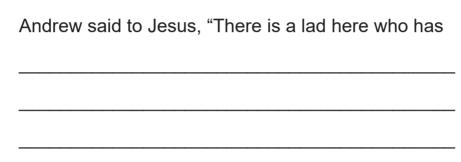
27. Progress and resistance in Galilee

Complete the following verses by quoting from the Bible:

1. Matthew 9: 37

Then he said to His disciples, "The harvest	


2. John 6: 9





3. John 6: 13

Therefore they gathered them up, and



Learn: John 6: 33 - For the bread of God is He who comes down from heaven

and gives life to the world.


Sing: Psalm 32: 1

28. That which comes from the heart makes the man pure or impure

Use the Bible to fill in the given open spaces below:

1.	Matthew 15: 11
	Not what goes into the a man; but what of
	the mouth, this defiles a man.
2.	Matthew 15: 19, 20
	For out of the heart proceed evil thoughts
	These are the things which defile a man.
3.	Mark 7: 27

Let the children be filled first, for it is not good to take the children's bread



Learn: Matthew 15: 1 and 2 - Then Pharisees and scribes came to Jesus from

Jerusalem and said, "Why do Your disciples break the tradition of the

elders? For they do not wash their hands when they eat.

Sing: Psalm 122: 1