In Thy Hands

Part 1

Grade 5

Workbook



in association with





Fontein Uitgewery h/v Starkey & Spioenkop street Waverley, Pretoria, 0186 Office nuumber (+27)12 332 2557 email address info@fonteinuitgewery.co.za

© Copyright reserved

First print 2022

Set in 12 pt Arial

ISBN 978-0-6399884-0-5

Introduction

In this workbook, multimedia is used to make the Bible more visually enriched and understandable in user friendly English for young and old. This series is suitable for families at home as well as churches and schools.

It is of the utmost importance that children should know and learn about the Word of God. The texts from Scripture that are discussed, guide and determine the contents of the different lessons which are

presented. The King James Bible (https://www.kingjamesbibleonline.org/), see QR code, was used in the workbook and therefor the King James Bible should be used to complete the assignments in the workbooks.



The complete package falls into three parts

Part 1

- Creation up to Noah
- Abram
- The Gospels: The announcement of the birth of Christ up to Peter's confession.

Part 2

- Isaac up to Joseph
- Moses up to Joshua
- The Book of Judges up to Saul
- The Gospels: Jesus leaves Galilee and the events occurring up to His arrest.

Part 3

- David and Saul
- Kings and prophets
- The Gospels: Jesus is sentenced by Pilate and the events up to His ascension
- Acts and the conclusion of God's revelation

The Instituut vir Christelike Onderwys (ICO) aspire to publish Biblically based school books and study guides. This Biblical teaching program is published in collaboration with the Akademie Reformatoriese Opleiding en Studies (Aros). We realise the importance of Biblical knowledge with regards to the Scriptures and therefore commit ourselves to improve this knowledge in our children, students and parents.

We all contribute to the expansion of the Kingdom of God worldwide and through the Holy Spirit our children, students and parents are equipped with extended knowledge and the necessary values and skills to serve our Saviour. This is accomplished when allowing ourselves to be His witnesses and to let His light shine through us in this world.

January 2022

Contents

Information page

Genesis

1.	The days of Creation	13
2.	The garden of Eden	14
3.	Every human being is special	15
4.	The snake in the garden of Eden	16
5.	The offerings of Cain and Abel	17
6.	The dove returns to Noah's Ark	18
7.	The tower of Babel	19

Abram

8.	God's promise to Abram	. 20
9.	Abram receives gifts from Pharaoh	.21
10.	Abram and Lot part ways	. 22
11.	Melchizedek gives Abram bread and wine	.23
12.	Hagar flees to the wilderness	. 24
13.	Abram gets a new name	.25
14.	The destruction of Sodom and Gomorrah	.26
15.	Isaac is born	.27
16.	God provides a ram to offer	. 28

The Gospels

17.	John the Baptist	29
18.	Joseph and Mary on their way to Bethlehem	30
19.	John wears a robe of camel hair and eats locusts and wild honey	31

20.	Jesus' work as Saviour begins	. 32
21.	Jesus in Samaria and Nazareth	. 33
22.	The miracles of the Lord Jesus creates enemies	. 34
23.	The Sermon on the Mount	. 35
24.	Jesus' appearance in Galilee	. 36
25.	Jesus teaches through parables	. 37
26.	Wonders of salvation	. 38
27.	Progress and resistance in Galilee	. 39
28.	That which comes from the heart makes man pure of impure	.40

Information page

For parent or teacher	Learner assignments
Lesson 1. The days of Creation	Lesson 1. The days of Creation
Preparation:	Complete crossword puzzle.
Manual lesson 1.	Read Genesis 1:1.
Read Genesis 1 to 2:3.	• Sing Psalm 116:1.
In class:	Watch Genesis part
Tell the history to the learners.	one as presented by the Bibleproject.
• Sing Psalm 116:1.	
Lesson 2. The days of The garden of Eden	Lesson 2. The days of The garden of Eden
Preparation:	Answer the questions.
Manual lesson 2.	Read Genesis 2: 8.
 Read Genesis 1: 26 - 29 and 2:7 – 25. 	• Sing Psalm 134: 4.
In class:	
• Tell the history to the learners.	
• Sing Psalm 134: 4.	
Lesson 3. Every human being is special	Lesson 3. Every human being is special
Preparation:	Answer the questions.
Manual lesson 3.	Learn Genesis 2: 7.
• Read Genesis 1: 11 – 25.	• Sing Psalm 24: 1.
In class:	
• Tell the history to the learners.	
• Sing Psalm 24: 1.	
Lesson 4. The snake in the garden of Eden	Lesson 4. The snake in the garden of Eden
Preparation:	Answer questions.
Manual lesson 4.	Learn Genesis 3: 8.
 Read Genesis 2:17 and 3: 1 – 24. 	• Sing Psalm 139: 1.
In class:	
Relate history to learners.	
• Sing Psalm 139: 1.	

Lesson 5. The offerings of Cain and Abel	Lesson 5. The offerings of Cain and Abel
Preparation:	Complete crossword puzzle.
Manual lesson 5.	Learn Genesis 4: 4.
Read Genesis 4 and 5.	• Sing Psalm 51: 1.
In class:	
Relate history to learners.	
• Sing Psalm 51: 1.	
Lesson 6. The dove returns to Noah's Ark	Lesson 6. The dove returns to Noah's Ark
Preparation:	Answer questions.
Manual lesson 6.	Learn Genesis 6: 18.
Read Genesis 6 and 7.	• Sing Psalm 58: 4.
In class:	
Tell history to learners.	
• Sing Psalm 58: 4.	
Lesson 7. The tower of Babel	Lesson 7. The tower of Babel
Preparation:	Answer questions.
Manual lesson 7.	Learn Genesis 11: 7.
Read Genesis 8:20 to 11: 9.	• Sing psalm 87: 1.
In class:	
Tell history to the learners.	
• Sing Psalm 87: 1.	
Lesson 8. God's promise to Abram	Lesson 8. God's promise to Abram
Preparation:	• Find and encircle the given words.
Manual lesson 8.	Learn Genesis 15: 5.
• Read Genesis 11: 27 and 12: 7.	• Sing Psalm 47: 1.
In class:	Watch Genesis part
Tell history to learners.	2 as presented by the Bibleproject.
• Sing Psalm 47: 1.	

Lesson 9. Abram receives gifts from Pharaoh	Lesson 9. Abram receives gifts from Pharaoh
Preparation:	Answer the question.
Manual lesson 9.	Learn Genesis 12: 18.
• Read Genesis 12: 1 – 20.	• Sing Psalm 125: 2.
In class:	
Tell history to the learners.	
• Sing Psalm 125: 2.	
Lesson 10. Abram and Lot part ways	Lesson 10. Abram and Lot part ways
Preparation:	Underline the correct answers.
Manual lesson 10.	Learn Genesis 13: 12.
• Read Genesis 11: 27 and 13:1 - 18	• Sing Psalm 99: 1.
In class:	
Tell history to learners.	
• Sing Psalm 99: 1.	
Les 11. Melchizedek gives Abram bread and wine	Les 11. Melchizedek gives Abram bread and wine
Preparation:	Fill in the correct answers and then
Manual lesson 11.	build a word with the clue.
• Read Genesis 14: 17- 24.	Learn Genesis 14: 19.
In class:	• Sing Psalm 98: 3.
Tell history to learners.	
• Sing Psalm 98: 3.	
Lesson 12. Hagar flees to the wilderness	Les 12. Hagar flees to the wilderness
Preparation:	Answer the questions.
Manual lesson 12.	Learn Genesis 16: 9.
Read Genesis 15 and 16.	• Sing Psalm 97: 1.
In class:	
Tell history to learners.	
• Sing Psalm 97: 1.	

Preparation:- Fill in the missing words.• Manual lesson 13.• Fill in the missing words.• Read Genesis 17.• Sing Psalm 105: 5.• Tell history to the learners.• Sing Psalm 105: 5.• Lesson 14. The destruction of Sodom and Gomorrah• Answer the questions.• Preparation:• Answer the questions.• Manual lesson 14.• Learn Genesis 19: 17.• Read Genesis 18 and 19.• Learn Genesis 19: 17.• Relate history to athe learners.• Sing Psalm 84:6.• Manual lesson 15.• Answer the questions.• Manual lesson 15.• Answer the questions.• Relate history to the learners.• Sing Psalm 97:7.• Read Genesis 22.• Complete the crossword puzzle.• Manual lesson 16.• Sing Psalm 103: 9.• Read Genesis 22.• Sing Psalm 103: 9.	Lesson 13. Abram gets a new name	Lesson 13. Abram gets a new name
 Manual lesson 13. Read Genesis 17. In class: Tell history to the learners. Sing Psalm 105: 5. Lesson 14. The destruction of Sodom and Gomorrah Preparation: Manual lesson 14. Read Genesis 18 and 19. In class: Relate history to athe learners. Sing Psalm 84: 6. Lesson 15. Isaac is born Preparation: Manual lesson 15. Read Genesis 20 and 21. In class: Relate history to the learners. Sing Psalm 97: 7. Lesson 16. God provides a ram to offer Manual lesson 16. Manual lesson 16. Lesson 16. God provides a ram to offer Complete the crossword puzzle. Learn Genesis 22: 12. Sing Psalm 103: 9. In class: Manual lesson 16. Manual lesson 16. Manual lesson 16. Manual lesson 16. Learn Genesis 22: 12. Sing Psalm 103: 9. In class: Manual lesson 16. Learn Genesis 22: 12. Sing Psalm 103: 9. In class: Manual lesson 16. Learn Genesis 22: 12. Sing Psalm 103: 9. Manual lesson 16. Manual lesson 16. Learn Genesis 22: 12. Sing Psalm 103: 9. Manual		-
 Read Genesis 17. In class: Tell history to the learners. Sing Psalm 105: 5. Lesson 14. The destruction of Sodom and Gomorrah Preparation: Manual lesson 14. Read Genesis 18 and 19. In class: Relate history to athe learners. Sing Psalm 84: 6. Lesson 15. Isaac is born Preparation: Manual lesson 15. Read Genesis 20 and 21. In class: Relate history to the learners. Sing Psalm 97: 7. Lesson 16. God provides a ram to offer Preparation: Manual lesson 16. Kead Genesis 22. Manual lesson 16. Kead Genesis 22. In class: 		Ğ
In class: • Tell history to the learners. • Sing Psalm 105: 5.Lesson 14. The destruction of Sodom and GomorrahLesson 14. The destruction of Sodom and GomorrahLesson 14. The destruction of Sodom and GomorrahPreparation: • Manual lesson 14. • Read Genesis 18 and 19. In class: • Relate history to athe learners. • Sing Psalm 84: 6.Lesson 15. Isaac is 19: 17. • Sing Psalm 84:6.Lesson 15. Isaac is born Preparation: • Manual lesson 15. • Read Genesis 20 and 21. In class: • Relate history to the learners. • Sing Psalm 97: 7.Lesson 15. Isaac is born • Answer the questions. • Learn Genesis 21: 5. • Sing Psalm 97: 7.Lesson 16. God provides a ram to offerComplete the crossword puzzle. • Learn Genesis 22: 12. • Sing Psalm 103: 9. In class:		
 Tell history to the learners. Sing Psalm 105: 5. Lesson 14. The destruction of Sodom and Gomorrah Preparation: Manual lesson 14. Read Genesis 18 and 19. In class: Relate history to athe learners. Sing Psalm 84: 6. Lesson 15. Isaac is born Preparation: Manual lesson 15. Learn Genesis 20 and 21. Relate history to the learners. Sing Psalm 97: 7. Lesson 16. God provides a ram to offer Complete the crossword puzzle. Learn Genesis 22: 12. Sing Psalm 103: 9. In class: Manual lesson 16.		
 Sing Psalm 105: 5. Lesson 14. The destruction of Sodom and Gomorrah Preparation: Manual lesson 14. Read Genesis 18 and 19. In class: Relate history to athe learners. Sing Psalm 84: 6. Manual lesson 15. Read Genesis 20 and 21. In class: Relate history to the learners. Sing Psalm 97: 7. Lesson 16. God provides a ram to offer Read Genesis 22. Manual lesson 16. Read Genesis 22. Manual lesson 16. Read Genesis 22.		
Lesson 14. The destruction of Sodom and GomorrahLesson 14. The destruction of Sodom and GomorrahPreparation: • Manual lesson 14. • Read Genesis 18 and 19. In class: • Relate history to athe learners. 		
Sodom and GomorrahSodom and GomorrahPreparation:Answer the questions.• Manual lesson 14.• Answer the questions.• Read Genesis 18 and 19.• Learn Genesis 19: 17.In class:• Sing Psalm 84:6.• Relate history to athe learners.• Sing Psalm 84:6.• Sing Psalm 84: 6.• Answer the questions.• Manual lesson 15.• Answer the questions.• Manual lesson 15.• Answer the questions.• Relate history to the learners.• Sing Psalm 97:7.• Relate history to the learners.• Complete the crossword puzzle.• Read Genesis 22.• Complete the crossword puzzle.• Manual lesson 16.• Learn Genesis 22: 12.• Read Genesis 22.• Sing Psalm 103: 9.		
 Manual lesson 14. Read Genesis 18 and 19. In class: Relate history to athe learners. Sing Psalm 84: 6. Lesson 15. Isaac is born Preparation: 		
 Read Genesis 18 and 19. In class: Relate history to athe learners. Sing Psalm 84: 6. Lesson 15. Isaac is born Preparation: Manual lesson 15. Read Genesis 20 and 21. In class: Relate history to the learners. Sing Psalm 97: 7. Lesson 16. God provides a ram to offer Preparation: Manual lesson 16. Read Genesis 22. Manual lesson 16. Read Genesis 22. Manual lesson 16. Sing Psalm 103: 9. 	Preparation:	Answer the questions.
In class:• Relate history to athe learners.• Sing Psalm 84: 6.Lesson 15. Isaac is bornPreparation:• Manual lesson 15.• Read Genesis 20 and 21.In class:• Relate history to the learners.• Sing Psalm 97: 7.Lesson 16. God provides a ram to offer• Preparation:• Manual lesson 16.• Read Genesis 22.In class:• Manual lesson 16.• Manual lesson 16.• Manual lesson 16.• Manual lesson 16.• Read Genesis 22.• Manual lesson 16.• Read Genesis 22.• In class:	Manual lesson 14.	Learn Genesis 19: 17.
 Relate history to athe learners. Sing Psalm 84: 6. Lesson 15. Isaac is born Preparation: Manual lesson 15. Read Genesis 20 and 21. In class: Relate history to the learners. Sing Psalm 97: 7. Lesson 16. God provides a ram to offer Preparation: Manual lesson 16. Read Genesis 22. In class: 	Read Genesis 18 and 19.	• Sing Psalm 84:6.
 Sing Psalm 84: 6. Lesson 15. Isaac is born Preparation: Manual lesson 15. Read Genesis 20 and 21. In class: Relate history to the learners. Sing Psalm 97: 7. Lesson 16. God provides a ram to offer Preparation: Manual lesson 16. Learn Genesis 22: 12. Lesson 16. God provides a ram to offer Complete the crossword puzzle. Learn Genesis 22: 12. Sing Psalm 103: 9. In class: Sing Psalm 103: 9. Sing Psalm 103: 9.	In class:	
Lesson 15. Isaac is bornPreparation:. Answer the questions.• Manual lesson 15 Learn Genesis 21: 5.• Read Genesis 20 and 21 Sing Psalm 97:7.In class:. Sing Psalm 97: 7.Lesson 16. God provides a ram to offerLesson 16. God provides a ram to offerPreparation:. Complete the crossword puzzle.• Manual lesson 16 Learn Genesis 22: 12.• Read Genesis 22 Sing Psalm 103: 9.In class:. Sing Psalm 103: 9.	Relate history to athe learners.	
Preparation:. Answer the questions.• Manual lesson 15 Learn Genesis 21: 5.• Read Genesis 20 and 21 Sing Psalm 97:7.In class:. Sing Psalm 97:7.• Sing Psalm 97: 7 Lesson 16. God provides a ram to offerPreparation:. Complete the crossword puzzle.• Manual lesson 16 Learn Genesis 22: 12.• Read Genesis 22 Sing Psalm 103: 9.In class:. Sing Psalm 103: 9.	• Sing Psalm 84: 6.	
 Manual lesson 15. Read Genesis 20 and 21. In class: Relate history to the learners. Sing Psalm 97: 7. Lesson 16. God provides a ram to offer Preparation: Manual lesson 16. Read Genesis 22. In class: Learn Genesis 21: 5. Sing Psalm 97:7. Lesson 16. God provides a ram to offer Complete the crossword puzzle. Learn Genesis 22: 12. Sing Psalm 103: 9. 	Lesson 15. Isaac is born	Lesson 15. Isaac is born
 Read Genesis 20 and 21. In class: Relate history to the learners. Sing Psalm 97: 7. Lesson 16. God provides a ram to offer Preparation: Manual lesson 16. Read Genesis 22. In class: Sing Psalm 97: 7. Lesson 16. God provides a ram to offer Sing Psalm 97: 7. Lesson 16. God provides a ram to offer Complete the crossword puzzle. Learn Genesis 22: 12. Sing Psalm 103: 9. 	Preparation:	Answer the questions.
In class:• Relate history to the learners.• Sing Psalm 97: 7.Lesson 16. God provides a ram to offerPreparation:• Manual lesson 16.• Read Genesis 22.In class:	Manual lesson 15.	Learn Genesis 21: 5.
 Relate history to the learners. Sing Psalm 97: 7. Lesson 16. God provides a ram to offer Preparation: Manual lesson 16. Read Genesis 22. In class: Relate history to the learners. Lesson 16. God provides a ram to offer Lesson 16. God provides a ram to offer Sing Psalm 103: 9. 	Read Genesis 20 and 21.	• Sing Psalm 97:7.
 Sing Psalm 97: 7. Lesson 16. God provides a ram to offer Preparation: Manual lesson 16. Read Genesis 22. In class: Sing Psalm 103: 9. 	In class:	
Lesson 16. God provides a ram to offerLesson 16. God provides a ram to offerPreparation:• Complete the crossword puzzle.• Manual lesson 16.• Learn Genesis 22: 12.• Read Genesis 22.• Sing Psalm 103: 9.	Relate history to the learners.	
offerofferPreparation:• Complete the crossword puzzle.• Manual lesson 16.• Learn Genesis 22: 12.• Read Genesis 22.• Sing Psalm 103: 9.In class:• Sing Psalm 103: 9.	• Sing Psalm 97: 7.	
 Manual lesson 16. Read Genesis 22. In class: Learn Genesis 22: 12. Sing Psalm 103: 9. 	-	-
Read Genesis 22. In class:	Preparation:	Complete the crossword puzzle.
In class:	Manual lesson 16.	Learn Genesis 22: 12.
	Read Genesis 22.	• Sing Psalm 103: 9.
Tell history to the learners.	In class:	
	Tell history to the learners.	
• Sing Psalm 103: 9.	Sing Psalm 103: 9.	

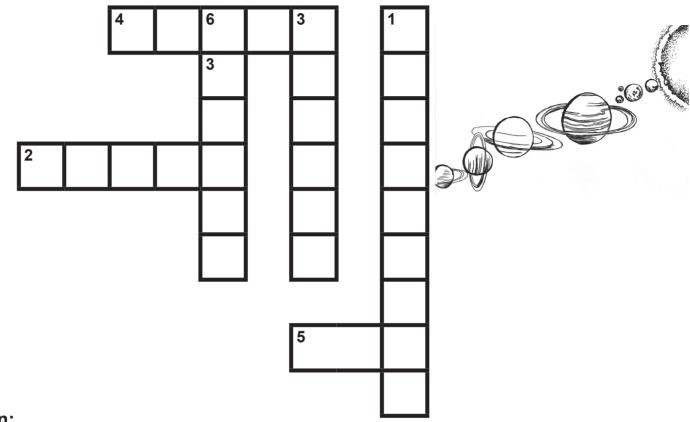
Lesson 17. John the Baptist	Lesson 17. John the Baptist
Preparation:	Answer the questions.
Manual lesson 17.	• Learn Luke 1: 13.
Read Luke 1.	• Sing Psalm 100: 2 and 4.
In class:	• Watch Luke part one
• Tell history to the learners.	as presented by the Bibleproject.
• Sing Psalm 100: 2 and 4.	
Lesson 18. Joseph and Mary on their way to Bethlehem	Lesson 18. Joseph and Mary on their way to Bethlehem
Preparation:	Complete the crossword puzzle.
Manual lesson 18.	• Learn Luke 2: 13 and 14.
Read Luke 2 and Matthew 1: 18 to 2:23.	• Sing Psalm 136: 1, 12 and 20.
In class:	
Relate the history to the learners.	
• Sing Psalm 136: 1, 12 and 20.	
Lesson 19. John wears a robe of camel hair and eats locusts and wild honey	Lesson 19. John wears a robe of camel hair and eats locusts and wild honey
Preparation:	 Fill in the answers in the cubes
Manual lesson 19.	given.
• Read Matthew 3 and 4 and Luke 3 to 4:13.	Learn Matthew 3: 2.Sing Psalm 150: 3.
In class:	
Relate history to the learners.	
• Sing Psalm 150: 3.	
Lesson 20. Jesus' work as Saviour begins	Lesson 20. Jesus' work as Saviour begins
Preparation:	Complete the given crossword
Manual lesson 20.	puzzle.
• Read John 1: 35 to 3: 36; Luke	Learn John 1:1.
19:45-46; Mark 11: 15-17	• Sing Psalm 1:4.
In class:	
Tell history to learners.	
Sing Psalm 1:4	

Lesson 21. Jesus in Samaria and Nazareth	Lesson 21. Jesus in Samaria and Nazareth
Preparation:	Answer the questions.
 Manual lesson 21. 	• Learn Mark 1: 17.
 Read John 4; Luke 4:14-30 and 5: 1-11; Mark 1: 21-28 and 6: 1-6; Matthew 13: 53-58. 	• Sing Psalm 36:2.
In class:	
 Tell history to the learners. 	
• Sing Psalm 36: 2.	
Lesson 22. The miracles of the Lord Jesus creates enemies	Lesson 22. The miracles of the Lord Jesus creates enemies
Preparation:	Answer the following question.
Manual lesson 22.	Learn Luke 5: 20.
 Read Matthew 4:23 and 8: 1-4; Luke 5: 12 – 39 and John 5: 1 – 47; Mark 2:13 to 3:6. 	• Sing Psalm 25: 2.
In class:	
Tell history to the learners.	
Sing Psalm 25: 2.	
Lesson 23. The Sermon on the Mount	Lesson 23. The Sermon on the Mount
Preparation:	Answer and complete the following
Manual lesson 23.	question.
• Read Matthew 5-7:29 and Mark 3:	Learn Matthew 6: 8.
13 – 19.	• Sing Psalm 124: 4.
In class:	
Tell history to the learners.	
• Sing Psalm 124: 4.	
Lesson 24. Jesus' appearance in Galilee	Lesson 24. Jesus' appearance in Galilee
Preparation:	Arrange the letters to find the
Manual lesson 24.	answers.
• Read Luke 7: 1-8:3.	• Learn Luke 7: 23.
In class:	• Sing Psalm 136: 1.
Tell the learners the history.	
• Sing Psalm 136: 1.	

Lesson 25. Jesus teaches through parables	Lesson 25. Jesus teaches through parables
Preparation:	 Underline the correct answers.
Manual lesson 25.	Learn Matthew 13: 37.
 Read Matthew 13: 1 – 50 and Mark 4: 1 – 29; Luke 8: 4-18 	• Sing Psalm 116: 10.
In class:	
Tell learners the history.	
• Sing Psalm 116: 10.	
Lesson 26. Wonders of salvation	Lesson 26. Wonders of salvation
Preparation:	Answer the following questions.
Manual lesson 26.	• Learn Luke 8: 48.
 Read Matthew 8: 18–9:34; Mark 4: 35 – 5:20; Luke 8:22-48 	• Sing Psalm 42: 1.
In class:	
Tell learners the history.	
• Sing Psalm 42: 1.	
Lesson 27. Progress and resistance in Galilee	Lesson 27. Progress and resistance in Galilee
Preparation:	Answer the following questions.
Manual lesson 27.	• Learn John 6: 33.
 Read Matthew 10 ; Mark 6:14 and 9; John 6: 1 – 71. 	• Sing Psalm 32: 1
In class:	
Tell history to the learners.	
• Sing Psalm 32: 1.	
Lesson 28. That which comes from the heart makes man pure of impure	Lesson 28. That which comes from the heart makes man pure of impure
Preparation:	• Find and encircle the words in the
Manual lesson 28.	given cubes.
 Read Matthew 15: 1 – 28 and Mark 7: 1 – 30. 	Learn Matthew 15: 1 and 2.Sing Psalm 122: 1.
In class:	
Tell learners the history.	
• Sing Psalm 122: 1.	

1. The days of Creation

Complete the crossword puzzle below:



Down:

- 1. In the _____ God created heaven and earth. (Genesis 1: 1)
- 3. And God said, "Let there be an expanse in the midst of the waters and let it separate the waters from the waters.And God called the expanse_____. "(Genesis 1: 6 8)
- 6. On the seventh day God_____(Genesis 2: 3)

Across:

- 2. God said, " Let there be_____." (Genesis 1: 3)
- 4. And God began calling the dry land _____ (Genesis 1: 10)
- 5. And God created _____in His image. (Genesis 1: 27)

Learn: Genesis 1: 1 - In the beginning God created the heavens and the earth.

Sing: Psalm 116: 1

2. The garden of Eden

Answer the following questions:

1. What did God say man should rule over? (Genesis 1: 28)

Man had to rule over the _____ of the sea, the _____ of the heavens and every _____ that is moving upon the earth.

- 2. What did God give Man to eat? (Genesis 1: 29)
- 3. Out of what did God create Man (Adam) (Genesis 2:7)
- 4. How was the woman (Eve) created? (Genesis 2: 21 22)
- 5. What did Adam have to give names to?



Learn: Genesis 2: 8 - ...God planted a garden in Eden, in the east, and there He put the man whom he had formed.

Sing: Psalm 134: 4

3. Every human being is special

Answer the following questions:

- 1. What did God say should grow from the earth? (Genesis 1: 11-12)
- 2. Why did God create the sun, moon and stars for us? (Genesis 1: 14 18)
- 3. What kind of animal did He create for the heavens? (Genesis 1: 20)
- 4. What kinds of creatures had to be on earth? (Genesis 1: 24)
- How did God feel about His creation (before He created man)? (Genesis 1: 25)



Learn: Genesis 2: 7 - God formed the man of dust from the ground and breathed into his nostrils the breath of life, and the man became a living creature.

Sing: Psalm 24: 1

4. The snake in the garden of Eden

Answer the following questions:

1. What was different about the snake? (Genesis 3: 1)



- 2. From which tree were man and his wife not allowed to eat? (Genesis 3: 3)
- 3. What did man and his wife make clothes of after they had realised that they were naked?
- 4. After they had sinned God questioned them. Man immediately accused the woman of letting him sin, but she also did not want to accept responsibility. Who did she then accuse?

5. How did God curse the snake and what was its punishment?

- **Learn:** Genesis 3: 8 ...heard the sound of the Lord God walking in the garden in the cool of the day, and the man and his wife hid themselves from the presence of the Lord God among the trees of the garden.
- **Sing:** Psalm 139: 1

5. The offerings of Cain and Abel

6 1 2 5 Down: Cain built a city and gave the same 2. name to his son. What was the name of the city and his son? (Genesis 4: 17) Whom did Cain kill? _____ (Genesis 4: 8) 3. Whose offer did God not accept? _____ (Genesis 4: 5) 6. **Dwars**: What did Cain do for a living? _____ (Genesis 4: 2) 1. What did Abel do for a living? _____ (Genesis 4: 2) 4. What was the name of Adam's third son? _____ (Genesis 4: 25)

Complete the crossword puzzle:

Learn: Genesis 4: 4 - ', ... and Abel also brought of the firstborn of his flock and of their fat portions. And the Lord had regard for Abel and his offering,...

Sing: Psalm 51: 1


5.

6. The dove returns to Noah's Ark

Answer the following questions:

- 1. Who did God grant mercy? (Genesis 6: 8)
- 2. Name Noah's three sons. (Genesis 6: 10)
- 3. God wanted to demolish mankind for being so evil. What did Noah have to do and what kind of wood did he have to use? (Genesis 6:14)
- 4. How many pairs of the clean animals and how many of the unclean animals Noah had to take into the ark? (Genesis 7: 2,3)

5. What covenant did God establish with Noah? (Genesis 9:9-15)



- **Learn:** Genesis 6: 18 But I will establish my covenant with you, and you shall come into the ark, you, your sons, your wife and your sons' wives with you.
- Sing: Psalm 58: 4

7. The tower of Babel E---मिमिमिमि Answer the following questions: What sign did God give Noah after the flood? 1. (Genesis 9: 12 – 13) 2. What does the rainbow mean to us? (Genesis 9: 15 - 17) 3. Why did the people want to build a city and a tower which would reach the heaven? (Genesis 11: 1-4) What did the people use to build The tower of Babel? (Genesis 11: 3) 4. 5. Why did God confuse their language? (Genesis 11: 6 - 9)

Learn: Genesis 11: 7 - Come, let us go down and there confuse their language that they may not understand one another's speech.

Sing: Psalm 87: 1

8. God's promise to Abram

Find and encircle the words given below in the cubes provided (down, across and diagonally):

ABRAM CANAAN		ALTAR LOT		EGYPT SARAI		-		HARAN TENT			
	Ρ	F	Ζ	F	Т	Е	Ν	Т	Ζ	w	
	Q	н	W	w	G	F	G	н	С	в	
	Ρ	к	Α	Υ	R	н	Α	R	Α	N	
	Q	т	Ρ	R	S	κ	N	0	Ν	w	
	Z	т	к	L	Α	W	L	W	Α	S	
	Χ	н	J	κ	L	0	J	G	Α	I	
	Μ	W	н	Е	Т	Q	н	z	Ν	С	
	Α	В	R	Α	М	G	D	D	Α	н	
	X	X	L	S	Α	R	Α	I	W	Е	
	Α	L	т	Α	R	W	F	Μ	W	М	




Learn: Genesis 15: 5 - And He brought him outside and said, "Look toward heaven and number the stars, if you are able to number them." Then He said to him: "So shall your offspring be.

Sing: Psalm 47: 1

9. Abram receives gifts from Pharaoh

Answer the following questions:

- 1. What did God instruct Abram to do in Genesis 12: 1?
- 2. What promise according to Genesis 12: 2 3 did God make to Abram?
- 3. Who joined Abram on his journey? (Genesis 12: 4 5)
- 4. What did Pharaoh give Abram for bringing his wife, Sarai to his palace? (Genesis 12: 15 16)
- 5. Why did God punish Pharaoh and his house with plagues? (Genesis 12: 17 -20)



Learn: Genesis 12: 18 - So Pharaoh called Abram and said, "What is this you have done to me? Why did you not tell me that she was your wife?

Sing: Psalm 125: 2

10. Abram and Lot part ways

Underline the correct answers:

- 1. Abram moved from Egypt to the (Southland/Northland). (Genesis 13: 1)
- 2. Abram was very (poor/rich) in live stock and (silver and gold/ incense). (Genesis 13: 2)
- 3. Lot chose the entire (Jordan region/ Canaan) for himself. (Genesis 13: 11)
- 4. God told Abram that his descendents would be like (the dust of the earth/ fish in the sea). (Genesis 13: 16)
- 5. Abram pitched his tents further on and went to stay at the turpentine trees of Mamreh close to (Hebron/Sodom); and there he built God an altar. (Genesis 13: 18)



Learn: Genesis 13: 12 - Abram settled in the land of Canaan, while Lot settled among the cities of the valley and moved his tent as far as Sodom.

Sing: Psalm 99: 1

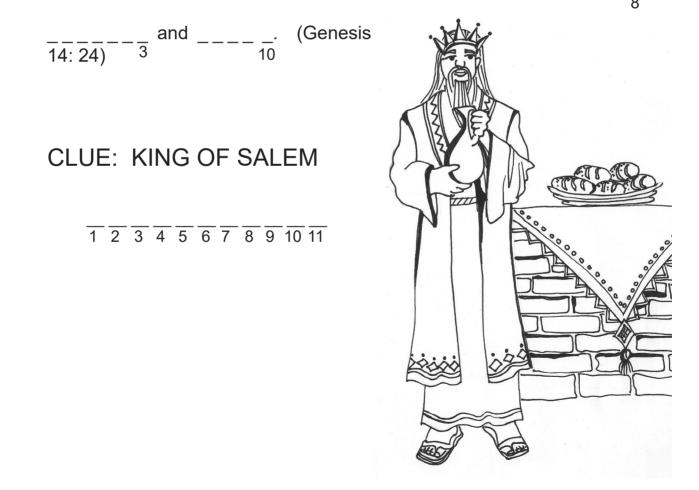
11. Melchizedek gives Abram bread and wine

Fill in the correct answers and then build a word with your clues:

- 1. At his return from his siege over $\begin{array}{c} & & \\ & 4 & 5 & 2 \end{array}$ and the $\begin{array}{c} & & \\ & 4 & 5 & 2 \end{array}$ and the three kings that were with him, Abram met the king of Sodom. (Genesis 14: 17)

Abram bread and wine. (Genesis 14: 18)

3. The men with Abram each had to get their share. They were $\frac{1}{8}$ $\frac{1}{8}$



Learn: Genesis 14: 19 - And he blessed him and said, "Blessed be Abram by God Most High, Possessor of heaven and earth;"

Sing: Psalm 98: 3

12. Hagar flees to the wilderness

Answer the following questions:

Why did Abram think that Eliezer would be his heir? (Genesis 15: 12) 1. 2. What kind of animals Abram had to cut in half? (Genesis 15:9 - 10) 3. Towards which part of the day did Abram fall into a deep sleep? (Genesis 15: 12 Why did Sarai treat Hagar so badly? (Genesis 16: 4 - 7) 4. 5. What did the Angel of God instruct Hagar to do in the desert and what did he tell her about her unborn child?

Learn: Genesis 16: 9 - Return to your mistress and submit to her.

Sing: Psalm 97: 1

13. Abram gets a new name

Fill in the missing words:

- 1. Abram was ______ years old when God appeared to him. (Genesis 17: 1)
- 2. God changed Abram's name to_____. (Genesis 17: 5)
- 3. Every little boy had to be circumcised on the ______. (Genesis 17: 12)
- 4. Abraham could not call his wife Sarai anymore, but had to call her_____ (Genesis 17: 15)
- 5. Abraham's son with Hagar was named Ishmael. What did Abraham have to call his son with Sarah? _____(Genesis 17: 18 19)




Learn: Genesis 17: 5 - No longer shall your name be called Abram, but your name shall be Abraham, for I have made you the father of a multitude of nations.

Sing: Psalm 105: 5

14. Abraham and the destruction of Sodom and Gomorrah

Answer the following questions:

- 1. What did Abraham give the three men to eat and drink? (Genesis 18: 6 8)
- 2. What did Sarah do when she heard she was going to have a child? (Genesis 18: 12)
- Why did God want to destroy the cities Sodom and Gomorrah? (Genesis 18: 20)
- 4. For how many just people inside Sodom and Gomorrah was God prepared (for their sake) to spare the whole area? (Genesis 18: 32)
- 5. Who, together with Lot, did the angels rescue from Sodom and Gomorrah?



Learn: Genesis 19: 17 - And as they brought them out, one said," Escape for your life. Do not look back or stop anywhere in the valley. Escape to the hills, lest you be swept away.

Sing: Psalm 84: 6

15. Isaac is born

Answer the following questions:

- 1. Who was Abimelech? (Genesis 20: 2)
- 2. What did Abimelech unknowingly do wrong and what did God say to him in a dream? (Genesis 20: 2 7)
- What did Abimelech ask Abraham when he had called him? (Genesis 20: 9, 10)
- 4. Why did Abraham send Hagar and her son, Ishmael into the desert? (Genesis 21: 9 13)
- Why did Abraham and Abimelech name a well Beersheba? (Genesis 21: 30 32)




Learn: Genesis 21:5 - Abraham was a hundred years old when his son Isaac was born to him.

Sing: Psalm 97: 7

16. God provides a ram to offer

Complete the following crossword puzzle:



DOWN:

- 2. Then ______raised his eyes and saw a ram caught by its horns in a thicket. (Genesis 22: 13)
- 3. God put Abraham to the (Genesis 22: 1)

ACROSS:

- 1. Who did Abraham have to offer? (Genesis 22: 2)
- 4. Who called Abraham from heaven when he was about to offer Isaac? (Genesis 22: 11)
- 5. Isaac told his father that they had wood and fire but no_____to offer. (Genesis 22: 7)
- **Learn:** Genesis 22: 12 He said, "Do not lay your hand on the boy and do anything to him, for now I know that you fear God, seeing you have not withheld your son, your only son, from me."

Sing: Psalm 103: 9

17. John the Baptist

Answer the following questions:

- 1. Who was the king of Judea? (Luke 1: 5)
- 2. What was the name of Zachariah's wife? (Luke 1: 5)
- 3. What happened to Zachariah for not believing the angel? (Luke 1: 19 22)
- 4. Who brought Mary the message that she would become pregnant? (Luke 1: 26 33)
- 5. What did the mute Zachariah write on the tablet? (Luke 1: 63)

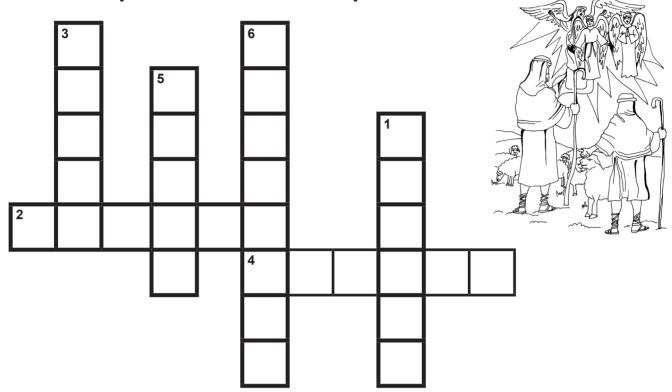


Learn: Luke 1: 13 - But the angel said to him, "Do not be afraid, Zachariah, for your prayer is heard, and your wife Elizabeth will bear you a son, and you shall call his name John.".

Sing: Psalm 100: 2 and 4

18. Joseph and Mary on their way to Bethlehem

Complete the crossword puzzle below:



Down:

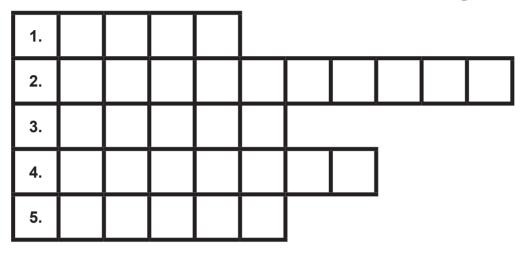
- 1. Who was Mary engaged to?_____ (Matthew 1: 18)
- 3. Who appeared to the shepherds and brought them the good tidings that the Saviour was born? _____(Luke 2: 8 11)
- 5. What did the wise men from the East bring the new born Child? ______ (Matthew 2: 11)
- 6. From which ruler did a decree go out that the entire nation should be counted? _____ (Luke 2:1)

Across:

- 2. What did Mary wrap her Child in when He was born? _____ (Luke 2: 7)
- 4. In what kind of lodging did Joseph and Mary want to stay but there was no room for them? T_____ (Luke 2: 7)
- **Learn:** Luke 2: 13, 14 And suddenly there was with the angel a multitude of the heavenly host praising God and saying: "Glory to God in the highest, and on earth peace among those with whom He is pleased!"
- **Sing:** Psalm 136: 1, 12 and 20

19. John wears a robe of camel hair and eats locusts and wild honey

Fill in the correct answers in the cubes given below:



- 1. _____the Baptist preached in the desert of Judea. (Matthew 3: 1)
- 2. John wore clothes that were made of _____ (Matthew 3: 4)
- 3. His food was wild ______ and grasshoppers. (Mattew 3: 4)
- 4. Jesus had come from ______and asked John to baptise Him. (Matthew 3: 13)
- 5. The _____tempted Jesus in the desert. (Matthew 4: 1)

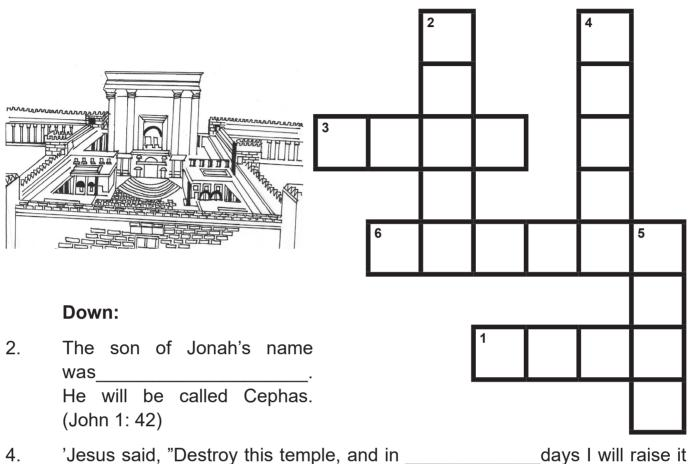


Learn: Matthew 3: 2 - Repent, for the kingdom of heaven is at hand!.

Sing: Psalm 150: 3

20. Jesus' work as Saviour begins

Complete the crossword puzzle below:



- 4. 'Jesus said, "Destroy this temple, and in _____days I will raise it up." (John 2: 19)
- 5. What did Jesus change the water into at the wedding in Cana? (John 2:9)

Across:

- 1. Who said: 'I am the voice of one crying out in the wilderness, "Make straight the way of the Lord," (John 1: 23)_____
- 3. 'And looking at Jesus as He walked, he said, "Behold the ______of God. (John 1: 36)
- 6. What was the name of Simon Peter's brother? (John 1:40, 41)_____
- **Learn:** John 1: 1 In the beginning was the Word, and the Word was with God, and the Word was God.
- Sing: Psalm 1: 4

21. Jesus in Samaria and Nazareth Answer the following questions:

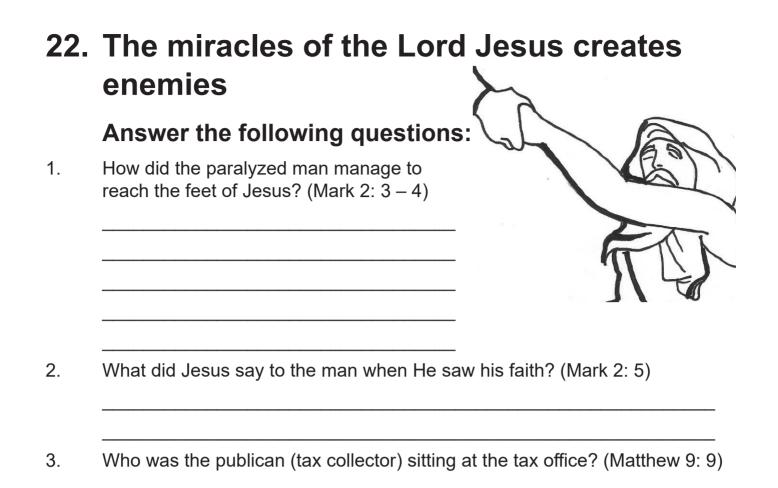
- 1. Why did Jesus go and sit at Jacob's well? (John 4: 6)
- Whom did Jesus ask for water at the fountain? (John 4: 7)



- 3. The woman left her water pot at the fountain and went to the city. What did she then tell the people? (John 4: 29)
- 4. From which book did Jesus read in the synagogue? (Luke 4: 17)
- 5. What was written in the book that Jesus read from? (Luke 4: 18 19)

Learn: Mark 1: 17 - And Jesus said to them, "Follow Me and I will make you become fishers of men."

Sing: Psalm 36: 2



4. In what does one not pour new wine and why not? (Matthew 9: 17)

5. What did Jesus and His disciples do when they were walking through the grain fields on the Sabbath? (Matthew 12: 1)

Learn: Luke 5: 20 - He said, "Man, your sins are forgiven you."

Sing: Psalm 25: 2

34

23. Sermon on the Mount

Answer and complete the following questions:

1. How did Jesus teach us to pray? (Matthew 6: 5 - 8)

Not like the		, but wh	ien you pray,	go into your,
shut your _		and pray to your Fa	ther who is in	n the secret place; and
your Fathe	r who see	es in secret will rewa	ard you openl	ly. When you pray,
do not use	vain	as the	heathens do,	, because they think
they will be	heard fo	r their many words.	Therefore do	o not be like them, for
your		knows the things ye	ou have	of before you
	Him.			

- 2. How should we start a prayer? (Matthew 6: 9)
 - Our _____ in heaven, _____ be Your name.
- Why is forgiveness important? (Matthew 6: 14 15)
 'For if _____ men their trespasses, your heavenly Father will also _____ you. But if you _____ forgive men their trespasses, _____ will your Father forgive your trespasses.'
- 4. Where should we not gather treasures and why not? (Matthew 6: 19) Do not gather treasures on _____ where ____ and ____ destroy and where _____ break in and steal.
- 5. Where should we rather gather treasures? (Matthew 6: 20)
 - Gather treasures in ______ where neither _____ nor _____ destroys and where ______ do not break in and steal.



Learn: Matthew 6: 8 - ...for your Father knows what you need before you ask Him.Sing: Psalm 124: 4

24. Jesus' appearance in Galilee

Arrange the letters to find the correct answers:

- 1. After Jesus had spoken to the people, He went to (Cerpanamu) (Luke 7: 1)
- Jesus felt sorry for the widow whose son had died. He touched the stretcher and said to him, "(Yguon nma) ______, I say to you, arise." (Luke 7: 14)
- John called (wot) _____ of his disciples and sent them to Jesus. (Luke 7: 19)
- 4. To the woman who anointed His feet with fragrant oil, Jesus said, "Your (ihtaf) _____ has saved you. Go in peace." (Luke 7: 50)
- There were (Itewev) _____ disciples travelling with Jesus, while He was preaching and spreading the gospel of the kingdom of God. (Luke 8: 1-2)



Learn: Luke 7: 23 - And blessed is the one who is not offended by Me..

Sing: Psalm 136: 1

25. Jesus teaches through parables

Underline the correct answers:

- 1. The parable of the sower is about a man who went out to sow; while busy sowing the seed fell on (fertile soil/different places). Matthew 13: 3 8)
- 2. In the parable of the weed, weedy grass grew among the (wheat/ maize). (Mathew 13: 25)
- 3. In the next parable the kingdom of heaven is compared with a (mustard seed/jasmine seed). (Matthew 13: 31)
- 4. The kingdom of heaven is like a (bag/net) thrown into the sea. (Matthew 13: 47)
- 5. A parable is (a true story/a story) told by Jesus to carry across His Redemption and Kingdom.



Learn: Matthew 13: 37 - The one who sows the good seed is the Son of Man.Sing: Psalm 116: 10

26. The wonders of salvation

Answer the following questions:

1. Where did Jesus say had the jackal and the birds stayed? (Matthew 8: 20)



- 2. What did Jesus say about the Son of Man? (Matthew 8: 20)
- 3. What did Jesus ask His disciples when they had awakened Him during the storm? (Matthew 8: 26)
- 4. Where had the devils wanted to go just before Jesus drove them out and did He honour their request? (Matthew 8: 31)
- 5. What did the demon-possessed man from Gadara have to tell the people after Jesus had driven out the demons from him? (Mark 5: 19)
- 6. When Jesus asked the demon what his name was, he answered: Legion. What does *Legion* mean? (Mark 5: 9 and Luke 8:30)


Learn: Luke 8: 48 - And He said to her, "Daughter, your faith has made you well; go in peace."

Sing: Psalm 42: 1

27. Progress and resistance in Galilee

Answer the following questions:

- 1. How many barley loaves did the little boy have? (John 6: 9)
- 2. And how many fish? (John 6: 9)
- 3. Approximately how many men were there on the day that Jesus multiplied the bread? (John 6: 10)
- 4. The disciples gathered all the fragments that remained. How much food was left over? (John 6: 13)
- 5. Jesus multiplied the loaves and fish to feed thousands of people. What do we call that event?



Learn: John 6: 33 - For the bread of God is He who comes down from heaven and gives life to the world.

Sing: Psalm 32: 1

28. That which comes from the heart makes man pure of impure

Find and encircle the words below in the given cube:

BLIND

HOLINESS DESERT LOAVES PHARISEES UNCLEAN GALILEE

М	G	κ	J	S	D	F	С	D	L	М
D	W	Ρ	G	Α	L	Ι	L	Е	Е	G
Υ	В	н	Q	J	κ	R	S	S	J	κ
т	L	Ν	н	0	L	I	Ν	Е	S	S
G	I	Ν	Α	н	0	Ι	J	R	Ρ	н
U	Ν	С	L	Е	Α	Ν	κ	Т	L	Е
w	D	Т	G	н	V	Q	R	Т	S	D
W	С	V	F	F	Е	D	S	Ι	D	Α
Ρ	Н	Α	R	I	S	Е	Е	S	W	W



Learn: Matthew 15: 1 and 2 - Then Pharisees and scribes came to Jesus from Jerusalem and said, "Why do your disciples break the tradition of the elders? For they do not wash their hands when they eat."

Sing: Psalm 122: 1